

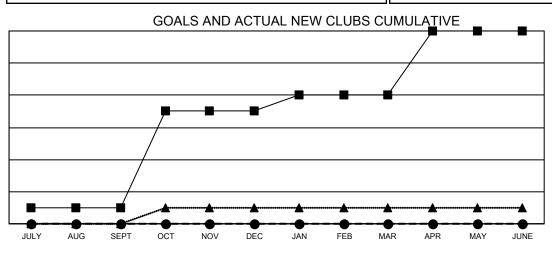
GAT MONTHLY MEMBERSHIP PROGRESS REPORT

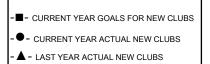
Multiple District 1

Results as of: 8/31/2020

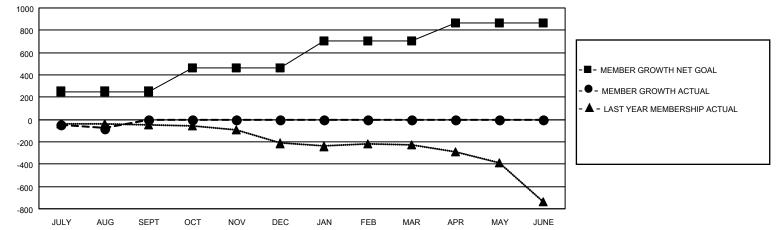
LOCATION: ILLINOIS

Clubs				Members					
RESULTS FOR 2020-2021				RESULTS FOR 2020-2021					
QUARTER	NEW CLUB GOAL	NEW CLUBS	DROPPED CLUBS	QUARTER MEN	MBER GROWTH NET GOAL	MEMBER GROWTH ACTUAL	DROPPED MEMBERS ACTUAL (including transfers)		
JULY/AUG/SEPT	1	0	1	JULY/AUG/SEPT	252	128	183		
OCT/NOV/DEC	6	0	0	OCT/NOV/DEC	212	0	0		
JAN/FEB/MAR	1	0	0	JAN/FEB/MAR	237	0	0		
APR/MAY/JUNE	4	0	0	APR/MAY/JUNE	162	0	0		









DROPPED CLUBS: 1		49 CLUBS OF 469 ADDED 1 OR MORE	GENDER DISTRIBUTION		
		NEW MEMBERS	MALE	9,759 (74.70%)	
DROPPED MEMBERS			FEMALE	3,305 (25.30%)	
DECEASED	42	CLICK HERE FOR CUMULATIVE	TOTAL FAMILY UNIT MEMBERS		1,870
CLUB CANCELLED 0		MEMBERSHIP DATA			965
OTHER 141			FAMILY MEMBERS PAYING HALF DUES		
TOTAL	183		5555		

© Copyright 2020, Lions Clubs International, All Rights Reserved.